

## **ROTATING TELESCOPIC HANDLER** | 555-210R / 555-260R

Gross power: 112kW (150hp) Lift capacity: 5,500kg Maximum lift height: 20.5-25.5m



# THE KING NOW HAS SWING.

The world's favourite telehandler is now available with a 360° rotating boom. Introducing the 555-210R and 555-260R with 21 and 26 metre reach respectively. Our new JCB rotating telehandlers are simple to operate and offer all-round productivity, versatility, efficiency and safety. With over 45 years of manufacturing heritage, building our Loadall telescopic handlers, supported by the best dealer network in the business, supreme reliability and peace of mind is assured.

JCE



## **ALL-ROUND VERSATILITY.**

Our machines combine the reach and lifting capability of a crane, the manoeuvrability of a telehandler and the access of a mobile work platform, for 3-in-1 versatility.

## **ALL-ROUND SAFETY.**

Our new rotating telehandlers are designed for complete safety, with best-in-class visibility and load management system to keep you safe and secure at all times.



## **ALL-ROUND PRODUCTIVITY.**

Whatever the application, our rotating telehandlers have been extensively tested and proven in real world conditions to give you maximum performance.

## **ALL-ROUND EFFICIENCY.**

Using 85% of shared JCB components, plus proven manufacturing and assembly techniques, we provide the very highest levels of quality, reliability and efficiency.

**ALL-ROUND SIMPLICITY.** 

a similar operator experience across machines.

Our new rotating telehandlers have the same simple, well designed controls as our standard telehandlers, delivering

ENGINE				
Туре		JCB Dieselmax Stage V		
Displacement	litres	4.8		
Gross power	kW (hp)	112 (150) @ 2200 rpm		
Max torque	Nm	600 @1500 rpm		
Cylinders		4 in line		
Fuel		Diesel direct injection turbocharged		
Fuel tank	litres	190		
AdBlue tank	litres	26		
Gradeability		40%		
Batteries	volts	2 × 12		
Cooling system		Water – intercooler		

TRANSMISSION AND HYDRAULICS				
Transmission model	Bosch Rexroth			
Transmission type	Two-speed hydrostatic			
Drive wheels	4-wheel drive			
Steering mode	4-wheel steer – 3 steering modes			

HYDRAULICS				
Туре		Variable displacement pump electronically controlled with variable displacement motor		
Flow rate	l/min	160		
Movement control		2 servo electric joysticks		
Operating system pressure	bar	290		
Tank capacity	I	160		

PERFORMANCE	
Rotation	Continuous 360° rotation of turret mounted on external slew ring with in cab manual slew lock
Max travel speed	40kph

AXLES	
Туре	Dana Spicer – with epicyclic reduction gear
Model	213
Oscillation	$\pm 8^\circ$ oscillation with automatic hydraulic lock out on rear axle

BRAKES	
Туре	Power brakes hydraulically activated, oil-immersed multi-disc type on each axle
Rear axle	SAHR park brake

OUTRIGGERS	
Туре	4x telescopic outriggers with one touch auto deploy/level/retract

TYRES	
Туре	445 / 65 R22.5
CARRIAGE	
Туре	Q-Fit carriage
Attachment recognition	RFID

LOAD MANAGEMENT SYSTEM

Full crane style load management system

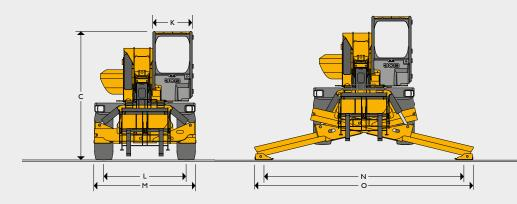
7" screen with rotary controller

Envelope limits

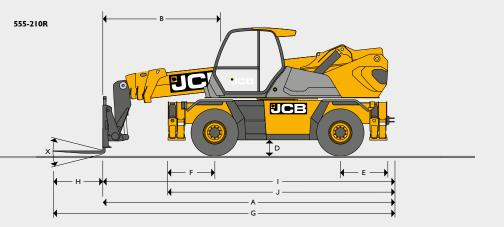
5 configurable speed profiles

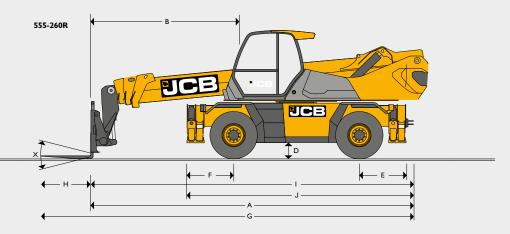
	555-210R		555-260R	
	m	ft-in	m	ft-in
Max lift height	6.96	22.83	8.09	20.54
Max reach	3.17	10.41	3.94	10.01
	kg	lbs	kg	lbs
Max lift capacity	5500	12125	5500	12125
Capacity at max height	2500	5512	2000	4409
Capacity at max reach	850	1874	300	661
Overall weight	17960	39595	19400	42769
Front axle unladen weight (boom retracted and lowered)	8260	18210	8660	19092
Rear axle unladen weight (boom retracted and lowered)	9700	21385	10740	23677
Fork frame and forks	276	608	276	608
Man Platform	930	2050	930	2050
Reduced height jib 5.5t - 3 position	330	728	330	728
5.5t Carriage winch	469	1034	469	1034
2t / 2m Jib winch	420	926	420	926
5.5t 680mm hook	210	463	210	463
RoMastor rotating forks	760	1675	760	1675
0.9 C.U.M shovel	336	741	336	741

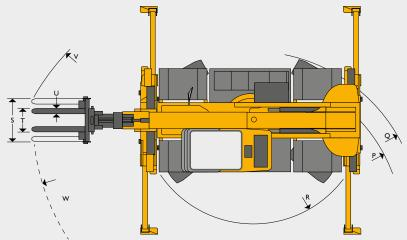
STANDARD CONFORMITY
EN1459-2
EN15830
EN14401
EN280
ROPS/FOPS
Stage V
ISO10896-2



DIME	DIMENSIONS				
		555-	210R	555-260R	
		m	ft-in	m	ft-in
А	Machine length no attachment	6.96	22.83	8.09	20.54
В	Steering wheel to carriage	3.17	10.41	3.94	10.01
С	Machine profile height	3.08	10.09	3.08	7.81
D	Minimum ground clearance	0.33	1.07	0.33	0.83
Е	Rear axle centre to rear outrigger leg	1.15	3.78	1.15	2.92
F	Front axle centre to front outrigger leg	1.15	3.78	1.15	2.92
GI	Total length of machine including forks	8.28	27.17	9.38	23.83
G2	Total length of machine with forks retained	7.25	23.78	8.30	21.09
HI	Forks length	1.20	3.94	1.20	3.05
H2	Man Platform	2.54	8.33	2.54	6.45
H3	5.5t Carriage winch	0.73	2.40	0.73	1.85
H4	0.9 C.U.M shovel	0.97	3.18	0.97	2.46
H5	Reduced height jib 5.5t - 3 position	2.21	7.23	2.21	5.60
H6	5.5t Carriage winch	0.75	2.44	0.75	1.89
H7	2t / 2m Jib winch	2.03	6.66	2.03	5.15
1	Heel of forks to recovery hitch	7.08	23.2	7.833	19.9
J	Recovery hitch to front outrigger legs	5.51	18.1	5.51	14.0
Κ	Width of cab (glass to glass)	0.93	3.05	0.93	3.05
L	Wheel base (centre to centre) *Tyre dependant	2.03	6.67	2.03	6.67
Μ	Outrigger base (Stowed)	2.51	8.24	2.51	8.24
Ν	Outrigger base (100% extension - centre to centre)	5.00	16.41	5.00	16.41
0	Outrigger base (100% extension - full width)	5.28	17.32	5.28	17.32
Р	Inside wheel turning circle	4.07	13.35	4.07	13.35
Q	Outside wheel turning circle	4.62	15.14	4.62	15.14
R	Slewing radius of counterweight	2.73	6.93	3.23	10.58
S	Forks spacing - max	1.09	2.77	1.09	3.58
Т	Forks spacing - min	0.34	0.86	0.34	1.12
U	Width of individual fork	0.10	0.26	0.10	0.33
V	Max forks turning circle	6.23	15.82	6.90	22.64
W	Slewing radius of forks (0° boom lift & 0m boom extension)	5.47	13.89	6.22	20.41
Х	Carriage rotation (degrees)		12	21	







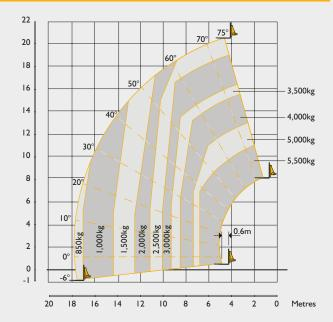
### SPECIFICATION ROTATING TELESCOPIC HANDLER 555-210R / 555-260R

Fire extinguisher

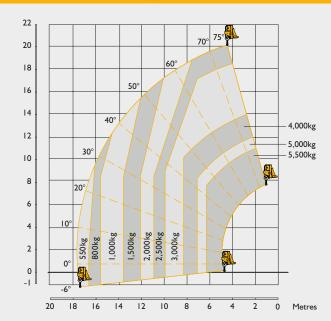
STANDARD/OPTIONAL EQUIPMENT			
TYRES		LIGHTING	
MITAS AC70+ 445/65 R22.5 160G traction tyre	•	Road lights	+
MITAS AR-01 445/65 R22.5 169F smooth surface industrial tyre	+	LED amber beacon: hinged	+
MICHELIN XZL 445/65 R22.5 168G multipurpose tyre	+	Beacon kit: LED Amber beacon & green beacon	+
		LED amber beacon: magnetic	+
DRIVETRAIN		White noise reversing alarm	+
JCB DieselMax I I 2kW / I 50HP Stage V engine.	•	Full LED work light kit: 9x LED worklights	+
Engine block heater - 110V	+		
Engine block heater - 240V	+	ATTACHMENTS	
Engine grid heater	+	Floating forks & Clearview frame	+
20kph transmission speed limit	+	360° Rotating Forks (RoMastor)	+
2 wheel chocks - chassis mounted	+	Winch: 5500KG capacity	+
Hydraulic tank cap lock	+	JIB winch: 2000KG capacity	+
Hydraulic tank drain kit	+	Man basket: 1000KG capacity, 180° slew	+
		JIB: 5500KG capacity	+
CARRIAGE		JIB: 3 position, 5500KG capacity	+
JCB clearview carriage	•	0.9 C.U.M shovel	+
Manual Q-FIT pin locking	•	Carriage level indicator	+
Automatic auxiliary venting Quick Release Couplings (QRC)	•	Man basket: 1000kg capacity; RFID compatible	+
Attachment recognition reader (RFID tag)	•	Carriage level indicator	+
IFT END / AUXILIARY		ADDITIONAL FEATURES	
1 Man platform ready (EN 280 compliant)	•	JCB LiveLink Telematics	•
High flow AUX front connectors	+	Chassis with x4 points of access/egress	•
Radio remote control: full hydraulic control of lift end services	+	ROPS/FOPS certification	•
Grouped greasing kit - x3 centralised locations	+	Cesar data tag kit	•
		LiveLink telematics (subscription is optional)	•
AB		Camera kit: Rear camera xI	+
LMS 7" Load Management Screen	•	Camera kit: Rear camera xI, side camera xI	+
RFID automatic attachment recognition on LMS	•	Camera kit: Rear camera xI, side camera xI, boom nose camera xI	+
Heater system	•	Outrigger mats and stowage	+
Filt and extend steer column	•	Outrigger mirror (boom mounted)	+
Sun blind	•	x4 emergency E-Stops on each chassis corner	+
Radio ready (radio not supplied)	•		
2 speed front wiper with intermittent setting	•	STANDARD •	
Deluxe air suspension heated seat	•	OPTIONAL +	
Seat mounted servo joysticks	•		
.H dip fog/rev road lights	•		
<li>KI Emergency E-Stop (Cab floor)</li>	•		
Yanual rotating slew lock lever	•		
Air conditioning	+		
Tool box and chain box	+		
Orange seatbelt	+		
Keypad immobiliser	+		
Roof and screen guard	+		
Data se di se del se			

+

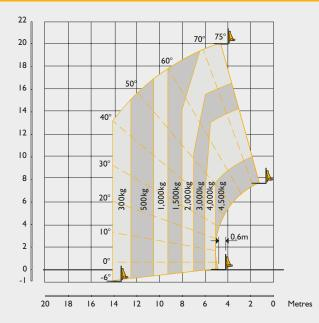
### 555-210R LIFT PERFORMANCE - FORKS, 360° WITH OUTRIGGERS DEPLOYED



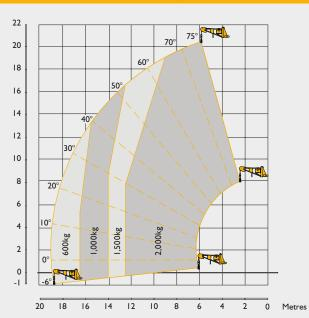
#### 555-210R LIFT PERFORMANCE – 5.5T WINCH, 360° WITH OUTRIGGERS DEPLOYED



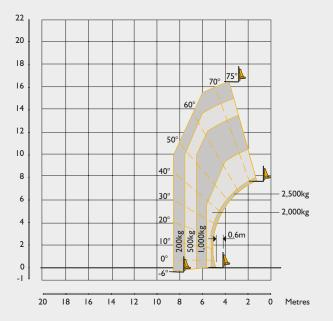
#### 555-210R LIFT PERFORMANCE – FORKS, STRAIGHT AHEAD ON TYRES



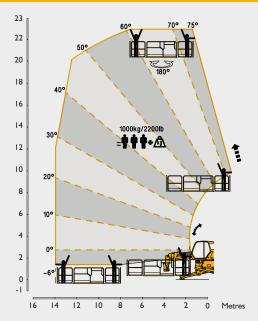
#### 555-210R LIFT PERFORMANCE – 2T-2 METER JIB WINCH, 360° WITH OUTRIGGERS DEPLOYED



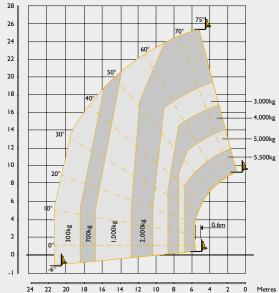
#### 555-210R LIFT PERFORMANCE – FORKS, 360° ON TYRES



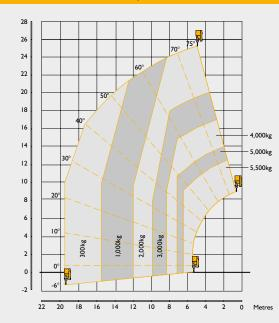
#### 555-210R LIFT PERFORMANCE – 1000KG SLEWING MAN PLATFORM WITH OUTRIGGERS DEPLOYED



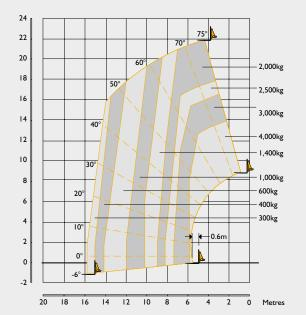
#### 555-260R LIFT PERFORMANCE - FORKS, 360° WITH OUTRIGGERS DEPLOYED



#### 555-260R LIFT PERFORMANCE – 5.5T WINCH, 360° WITH OUTRIGGERS DEPLOYED

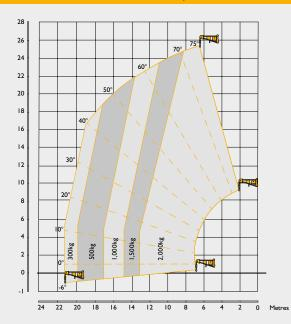


#### 555-260R LIFT PERFORMANCE – FORKS, STRAIGHT AHEAD ON TYRES

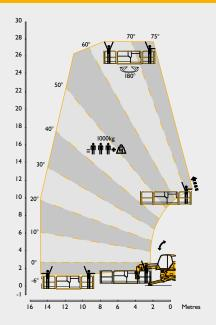


#### 8 30° 6 20° 4 10° 1,000kg 0.6m 300kg 500kg 2 0° 0 -6°--2

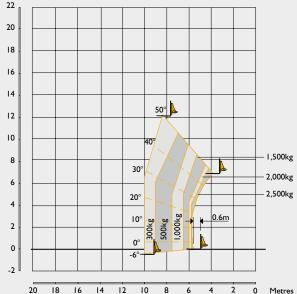
#### 555-260R LIFT PERFORMANCE – 2T-2 METER JIB WINCH, 360° WITH OUTRIGGERS DEPLOYED




555-260R LIFT PERFORMANCE - 1000KG SLEWING MAN PLATFORM WITH OUTRIGGERS DEPLOYED



### 555-260R LIFT PERFORMANCE – FORKS, 360° ON TYRES





## ONE COMPANY, OVER 300 MACHINES.

Your nearest	ICR dealer

Rotating Telescopic Handler 555-210R / 555-260R

Gross power: 112kW (150hp) Lift capacity: 5,500kg Maximum lift height: 20.5-25.5m

JCB Sales Limited, Rocester, Staffordshire, United Kingdom ST14 5JP. Tel: +44 (0)1889 590312 Email: salesinfo@jcb.com Download the very latest information on this product range at: www.jcb.com

©2022 JCB Sales. All rights reserved. No part of this publication may be reproduced, stored in a retrieval system, or transmitted in any form or by any other means, electronic, mechanical, photocopying or otherwise, without prior permission from JCB Sales. All references in this publication to operating weights, sizes, capacities and other performance measurements are provided for guidance only and may vary dependant upon the exact specification of machine. They should not therefore be relied upon in relation to suitability for a particular application. Suidance and advice should always be sought from your JCB Dealer. JCB reserves the right to change specifications without notice. Illustrations and specifications shown may include optional equipment and accessories. All images are correct at time of print. The JCB logo is a registered trademark of J C Bamford Excavators Ltd.



30143 08/22 en-GB Issue I